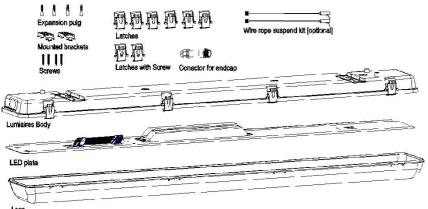
LED Vapor Tight / Linear Fixture Luminaries

! Warning:

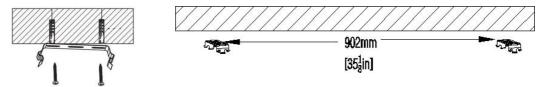
- Turn power off before inspection, installation or removal.
- Properly ground electrical enclosure
- Make sure all install firmly.
- •After installation cannot open the luminaries for cleaning and maintain.
- Use only UL approved wire for input/output connections. Minimum size 18AWG

Components Included:

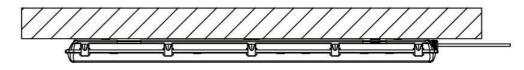




1. Mounted the Mounted brackets to theceiling.



2. Secure the fixture to the mounted bracket.

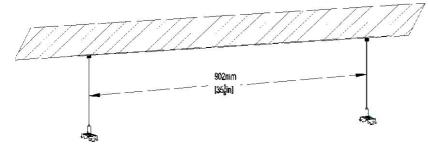


Installation B: Suspended Mounting Option

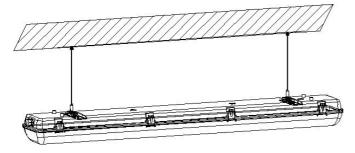
1. Mounted the wire rope suspend kit to the ceiling.



2.mounted the mounted bracket to the rope suspend kit by screw.

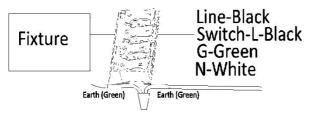


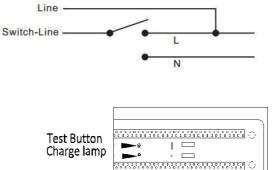
3. Secure the fixture to the mounted bracket.



Wiring:

1. Wire for standard fixture and fixture with sensor.



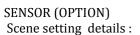


2. Wire for fixture with emergency.
Test Button: When push the test button for checking The emergency fixture work well .
Charge Jamp: When the Jamp is turn on the emergency

Charge lamp: When the lamp is turn on ,the emergency Battery is charging.

Continuous installation (Connect 10 units max):





Knockout hole

	Button	Name	Description
Deriodian Notestinant Held Time Derived Held Time Derived	→ (Ē)	Transmit	Uploads the settings
	Detection area	Detection Area	25%/50%/75%/100%
	Hold Time	Hold time	The timeout from 100% to dim 5S/30s/1min/ 5min/10min/15min/20min
	Devight Threshold	Daylight Threshold	5Lux/15Lux/30Lux/50Lux/100Lux/ 150Lux/ Disable
	Period	Stand-by period	The timeout from dim to off 0S/1min/3min/5min/10min/20min/30min/+
	Siland-by DIM Lovel	Stand-by DIM level	10%/20%/30%40%
	Auto Mode	Auto mode	1. Movement Motion detect 3-6m 2. Presence detect 3-6m 3. Presence detect with daylight harvesting 3-6m 4. High mounting: 6-15m 5. High mounting with daylight harvesting : 6-15m
		ON-OFF	Permanent ON/OFF
	> Resei	Reset	Button for default settings
	Antimers Treastand	Ambient Threshold	Pressing this button, will disable the daylight harvesting function, which is offset if the current threshold is not suitable
		Dim+ / Dim -	Adjust the target light level according to the ambient light
		1/2/3/4	4 optional quick settings